

ITA246-10GC-20C | DATASHEET

Area scan camera 24.55MP, Sony IMX530, CMOS Global shutter, 1.2", Color, 10 GigE, POE, C mount





KEY ADVANTAGES

MADE IN ITALY

Cameras designed and manufactured in Italy by Opto Engineering.

TOP QUALITY SERVICE

5 years warranty.

HIGH ROBUSTNESS

Aluminum body & steel lens mount, shock & vibration certified, wide temperature range.

MAXIMUM CONNECTIVITY

Isolated PoE supply, broad range of I/Os, serial communication.

HIGH PROCESSING CAPABILITY

Large on-board image buffer, large FPGA.

EXCELLENT QUALITY/PRICE RATIO















The ITALA-10G series is a series of GigE Vision industrial cameras designed and manufactured in Italy by Opto Engineering®.

KEY FEATURES



















10 GIGE

12-24 VOLT POWER OVER 12-BIT DEPTH **ETHERNET**

BURST

IMAGE COM-PRESSION

FAST TRIGGER MODE

DUAL EXPOSURE

SEQUENCER



















PRECISION TIME



REGION OF

INTEREST

BINNING AND

DECIMATION

CHUNK DATA AUTO WHITE

BALANCE

COLOR OPTO CORRECTION ISOLATED I/O MATRIX

ENCODER

PROTOCOL



COMMAND













DUAL SERIAL INTERFACE

MODBUS

API C

API C++

API C#

API Python

WINDOWS

LINUX



SPECIFICATIONS

_	_			
Sensor	Sn	ACITI	cat	IOD
3611301	20	CUIII	Lat	1011

Megapixel		24.55
Resolution		5328 x 4608
Sensor format		1.2"
Sensor diagonal	(mm)	19.3
Pixel size	(µm)	2.74
Sensor model		IMX530
Sensor type		CMOS
Shutter		Global
Chroma		Color

Connectivity

Connectivity		
Data connector		RJ45
Data interface		10 GigE
I/O connector		12-pin Hirose
I/O interface		2x opto-isolated input 4x opto-isolated output
Serial interface		RS232, RS485
Liquid lens controller		no
Enconder interface		yes, incremental
Power supply	(V)	12-24, PoE (IEEE 802.3af class 2)
Max power consumption ²	(W)	14

Camera Specification

Filter		IR cut
Frame rate ¹	(fps)	47.9
Frame rate burst	(fps)	55.5
Exposure time		1.01 µs - 10 s
ADC resolution	(bit)	10/12
Dynamic range	(dB)	70.5
Gain range	(dB)	0-48
SNR	(dB)	39.7
Image buffer	(MB)	896
Image processing		Binning, decimation, ROI, gamma, black level, LUT, defective pixel correction, white balance, color corection matrix
Pixel formats		Mono 8, RGB8, Bayer GR 8/10p/10Packed/12p/12Packed, YUV 422_8, YUV411_8_UYYVYY
Chunk data		yes
User sets		3
Timers/Counters		2/4
Synchronization		Free run, software trigger, hardware trigger, PTP (IEEE 1588)

Compliance

	GigE Vision 2.2, GenlCam, GenTL
	ITALA View or other GigE Vision 2.x software
	64-bit Windows 10/11
	Ubuntu 18.04/20.04/22.04
	EN 60068-2-27
	EN 60068-2-6
	EN 60068-2-64
(years)	5
	(years)

Mechanical Specifications

Mount		С
Dimensions	(mm)	52.5 x 52.5 x 65.4
Clamping system		16x M3 threaded holes (on all sides)
Mass	(g)	280

Environment

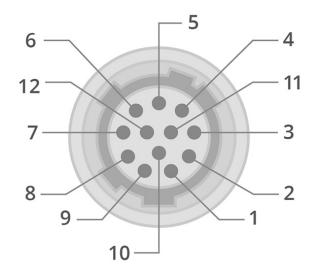
Operating temperature ³	(°C)	-25 - +65
Storage temperature ⁴	(°C)	-10 - +60
Operating relative humidity	(%)	20-80, non condensing
IP rating		IP30

- ¹ Color-model's fps are calculated using BayerRG8 pixel format
- ² Measured with 24V power supply
- ³ Case temperature, measured on the front part of the camera body

⁴ Ambient temperature

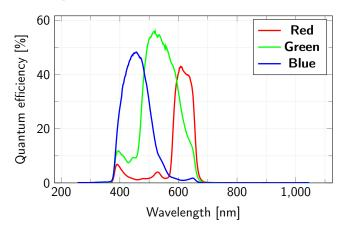


HIROSE PINOUT

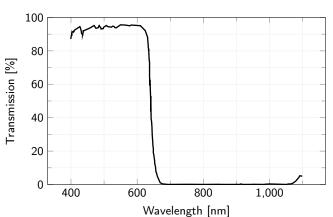


Pin	Signal
1	GND
2	+VIN
3	Opto OUT 3
4	Opto IN 0
5	Opto OUT 2
6	Opto OUT 0
7	Opto REF GND
8	RS232 RX
9	RS232 TX
10	Opto REF V+
11	Opto IN 1
12	Opto OUT 1

SENSOR QUANTUM EFFICIENCY



FILTERS TRANSMISSION



RECOMMENDED ACCESSORIES

 $\mbox{\sc Opto-Engineering} \mbox{\sc Bounds}$ suggests the following accessories to power the camera:

- RT-A72-0418-05, Ethernet cable, CAT6A, industrial level, high flexible cable with screw, 5 m
- RT-A65-7105-05, I/O cable, side 1 HIROSE 12 pin, side 2 cable end, 5 m
- **RT-POE60U-560-X-R**, 60W Single Port Power-over-Ethernet IEEE802.3bt Power Injector

COMPATIBLE PRODUCTS

Full list of compatible products available here.



A wide selection of innovative machine vision components.